

Green Card T air removal & steam penetration test for benchtop sterilizers





functionality

The Green Card T is specially packaged for daily monitoring of pre-vacuum steam sterilizers operating at 134°C /273°F to detect the presence of residual air. Residual air can defeat prevacuum steam sterilization. The special pouch packaging prevents the indicator card from being exposed to excessively wet steam conditions that are sometimes present in Benchtop steam sterilizers.

features: bench top sterilizer test

components

The Green Card T includes :

Qty	Description	Code
15 Tests/Box	Green Card T air removal and penetration test	PL254

storage

Store the Green CardT at normal room temperature 10-38°C (50-100°F), 10-60% relative humidity. the product shelf life is 3 years.

implementation

The Green Card T test is conducted each day in an empty sterilizer prior to processing any loads. In a best practice environment the interpretation of the Green Card T test would be recorded as part of an integrated and approved QA system procedure specific to that user environment

summary Green Card T

- Meets EN867-1, ClassB standards
- Meets ISO 11140-1, Class 2 standards
- Meets EN867-5 standards
- Lead Free
- Easy interpretation
- Permanent colour change (no reversion of colour change unlike PH indicators)
- · Checks residual air in steam sterilizers

quick reference

Green CardT air removal and steam penetration test detects:



related pre-vacuum products:

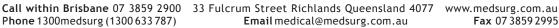
- Titems Monitors
- Titems Diagnostic Emulator
- MEDITRAX® Surgery Integrator Labels

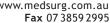




Medical and Surgical Requisites Pty Ltd

Phone 1300 medsurg (1300 633 787)



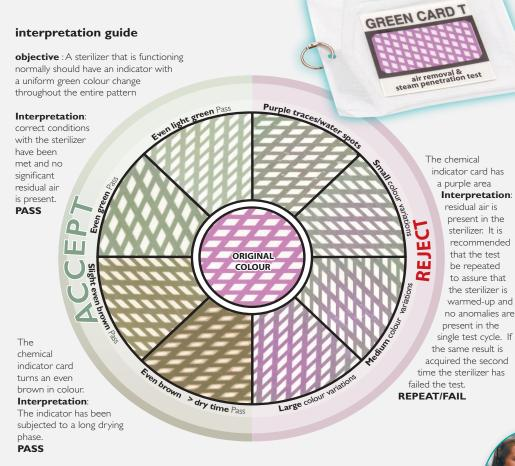






Green Card T air removal & steam penetration test for benchtop sterilizers





one-on-one Green Card T test indicator card customer support

Austmel Pty Ltd is able to offer one-on-one support during office hours on our 1800 074 085 service. This is a valuable service to healthcare personnel who require immediate technical support to use the Green Card T test indicator card. This service is a complete one-onone person to person level.

background

Austmel Pty Ltd is an Australian owned company established in 1974. Austmel have been directly involved in the supply and development of Sterility Assurance products for over 30 years. Our unique products and systems extend into both the Health Care and Industrials markets, including:

- MEDITRAX® Accountability & Traceability Systems
- · Biological and Chemical Sterilization Indicators
- PCD Tests
- Sterilization Packaging
- Quality Assurance Consultation
- TMI Electronic Data Loggers
- Surgical Disposables

This product was tested in Germany by Sterila Dienstleistungs GMBH, an independent testing company.

T 1800 074 085 customer support

Instructions for use of the Green Card T:

The Greencard T test is conducted each day in an empty sterilizer prior to processing any loads.

- 1. The sterilizer should be fully heated to operating temperature before running the air removal and steam penetration test even if a short "warm-up cycle" is performed before running the test.
- 2. Assemble the test pack by attaching the metal ring, provided with indicator cards, through the hole on the top of the GreenCard T pouch. The ring provides weight to the pouch and indicator card and prevents them from being blown around the sterilizer during steam insertion and vacuum pulses.
- 3. Place the test pack on the bottom rack, near the drain. Be sure the clear side of the pouch is facing up.
- 4. Run a pre-vacuum steam sterilization cycle for 3.5 minutes at 134°C/273°F with a drying phase of less than five minutes. No drying time is also acceptable. Note: long drying phases may cause the indicator to turn brownish in colour.
- 5. Remove test pack from the Sterilizer. Open the pouch and remove the Green Card T. Retain the metal ring for later use and discard the pouch. Caution: The Green Card T metal ring and Holder may still be hot and should be handled carefully to avoid thermal injury.
- 6. Examine the Green Card T immediately upon removal from the sterilizer and record the results. If no significant amount of residual air is present, the indicator will show a uniform green colour change. If the Green Card T shows any purple colour this indicates the presence of residual air.
- 7. Turn the Green Card T over and fill in the appropriate information on the back. Save the card for file records. Report any residual air indications to the department supervisor.

quick reference Green Card T detects:



related pre-vacuum products:

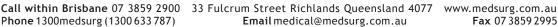
- Titems Monitors
- Titems Diagnostic Emulator
- MEDITRAX® Surgery Integrator Labels





Medical and Surgical Requisites Pty Ltd

Phone 1300 medsurg (1300 633 787)



Fax 07 3859 2995

